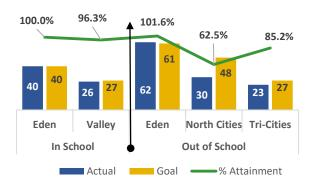


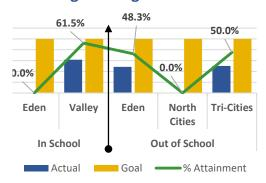
# YOUTH CONTRACT PERFORMANCE INDICATORS REPORTS PY 2024/2025 3RD QUARTER (7/1/2024 THROUGH 3/31/2025)

### How Much Did We Do?

#### **Total Enrollments\***

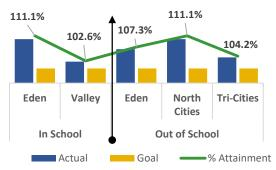


# **Training Leading to Credential**

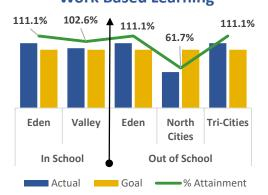


## How Well Did We Do?

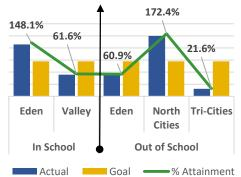
#### **Core Skills / Leadership Development**



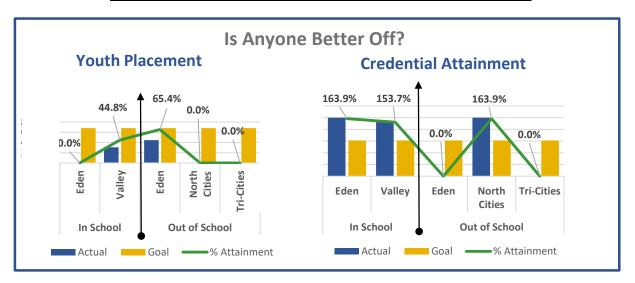
#### **Work Based Learning**



#### **Measurable Skill Gains**



# YOUTH CONTRACT PERFORMANCE INDICATORS REPORTS PY 2024/2025 3RD QUARTER (7/1/2024 THROUGH 3/31/2025)



#### AGGREGATE OF ALL YOUTH PROVIDERS

PY 2024/2025; 3RD QUARTER - JULY 01, 2024 THROUGH MARCH 31, 2025

FUND SOURCE:	IN-SCHOOL		OUT-OF-SCHOOL			
PERFORMANCE MEASURES	ACTUAL	GOAL	% of GOAL	ACTUAL	GOAL	% of GOAL
HOW MUCH DID WE DO?						
# OF CARRY-IN ENROLLMENTS	N/A	N/A	N/A	26	26	100.0%
# OF NEW ENROLLMENTS	53	71	74.6%	59	82	72.0%
TOTAL ENROLLMENTS	53	71	74.6%	85	108	78.7%
% IN TRAINING THAT LEADS TO CREDENTIAL ATTAINMENT	0%	25.0%	0.0%	4.2%	25.0%	16.9%
HOW WELL DID WE DO?	:					
% RECEIVED WORK-BASED LEARNING ACTIVITIES	85.0%	90.0%	94.4%	62.4%	90.0%	69.4%
% RECEIVED CORE-SKILLS/LEADERSHIP ACTIVITIES	87.9%	90.0%	97.6%	87.4%	90.0%	97.2%
% RECORDED MEASURABLE SKILL GAINS (of those enrolled in trng)	44.4%	58.0%	76.5%	50.3%	58.0%	86.8%
IS ANYONE BETTER OFF?	:					
% YOUTH PLACEMENT ① (of closed cases)	10.9%	68.0%	16.0%	16.7%	68.0%	24.5%
% OF CREDENTIALS ATTAINED (of those enrolled in training)	96.9%	61.0%	158.8%	54.6%	61.0%	89.6%

1 Youth Placement = Placement in Employment, Education, Advanced Training, or the Military.

\*NOTE: For PY 2024/2025 the Out-of-School Youth providers were allowed to carry-in 25% of their PY 2024/2025 enrollment goal. As a result, the Out-of-School Youth providers received credit for carried-in participants from PY 2023/2024 as follows:

Provider:	La Fam	BYA	Ohlone
Carry In Allowance:	15	12	7
Actual # Carried In:	4	12	7

In-School Youth providers generally exit participants at the end of the school year as students graduate and enroll into post-secondary education. Therefore, In-School Youth providers were not provided the option to carry-in participants from prior program years.